

Settings and filters

< 🧬 Task Note 📋					
Status filter					
Check all	No filter				
O Todo (2)	~				
🔗 Doing (2)	~				
⊘ Done (1)	~				
▲ Risk (1)	~				
🛛 Pending (1)	~				
\otimes Cancelled (0)	~				
🖱 Milestone (1)	~				
A↓ □ Sort & Modes Info filter	Status filter Resource filter				

Only tasks in checked

status will be visible

<	🔊 Task Note 📋					
Info filter						
	Δ	ll	Noi	ne		
	ය State	JS				
	Step					
	Schedule					
	ス,@, [©] Estimation					
	A,@,⊕ Expense					
	同 Comment					
	P Dependence					
	≜↓		$\hat{\mathbf{C}}$	22		
Sort	t & Modes	Info filter	Status filter	Resource filter		

Only checked information will be visible on screen

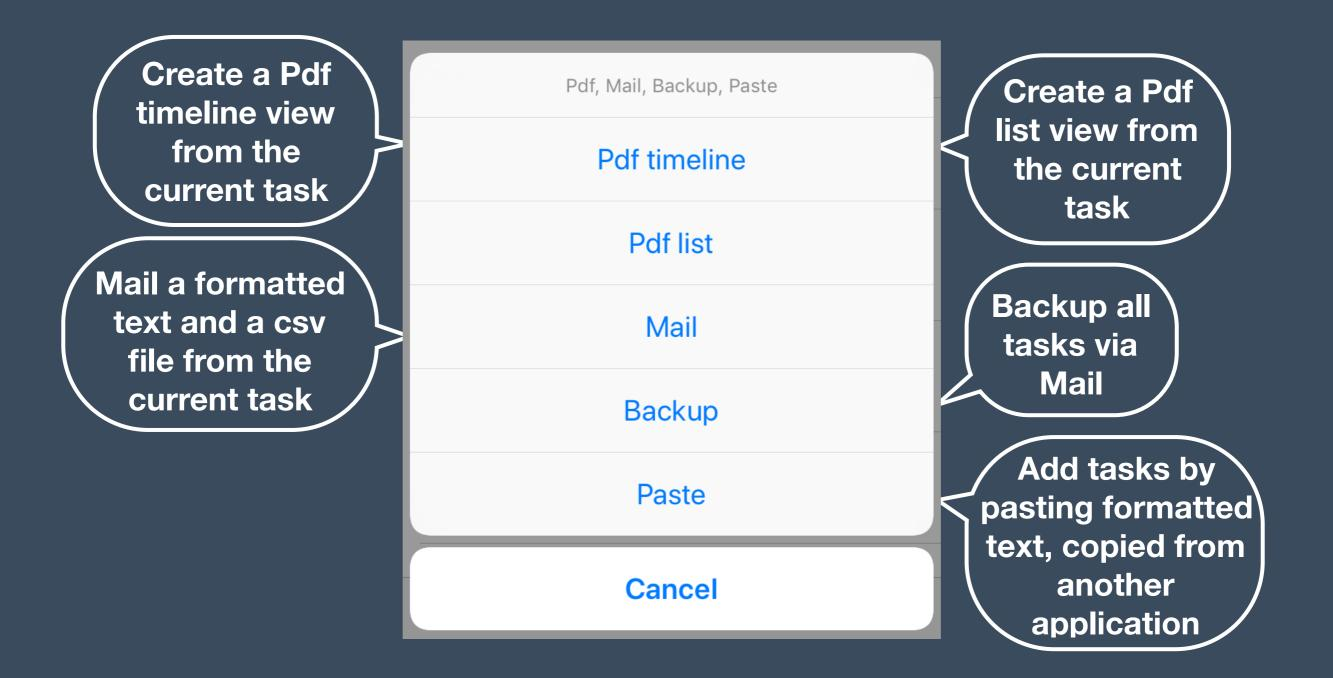
Settings and filters

< 🧬 Task Note 📋	< 🧬 Task Note 📋	
Settings	Resource filter	
Sort tasks by	Check all No filter	
Unsorted Status Dependence	Unassigned (@0.0/0.000.0/0.0) 🗸	
Quantity Duration Time left	Arthur (@0.0/0.000.0/0.0)	
Filter modes	Client (@0.0/0.0⊙0.0/0.0) ✓	
All Simple Dependence	John (@3.0/12.0@3.0/12.0) 🗸	
Estimation Expense Progress –	Lawyer (@0.0/0.000.0/0.0)	
Latination Expense Progress	Me (@0.0/15.0⊙0.0/0.0) ✓	
	PO (@0.0/10.0 ©0.0/0.0) 🗸	
	Smith (@6.0/14.0@6.0/14.0) 🗸	
A□Image: Constraint of the second co	A L C C C C C C C C C C C C C C C C C C	

Filter modes act like presets on other filters.

Only tasks assigned to checked resources will be visible

Import - Export



Task Note's text format

Use this syntax to edit, import or export tasks with a text editor

One line per task

[status] {identifier}. [subject] ; {action} ; {due date} ; {estimation}... ; {consumption}... ; {dependance Id}

[Status] values are :

- # : theme
 * : target, objective, goal
 : todo
 > : doing
 / : done
- . : milestone
- = : awaiting
- ! : risk warning

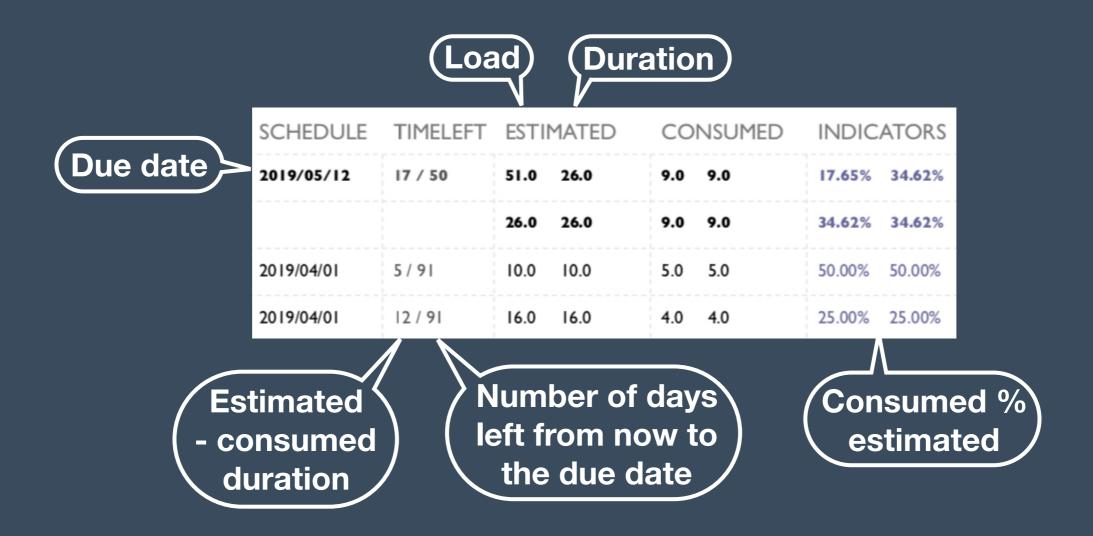
{due date} format is : yyyy/mm/dd

{estimation} and {consumption} format is :
 string, number, number ...
Each triplet identifies a resource, a load, and a duration

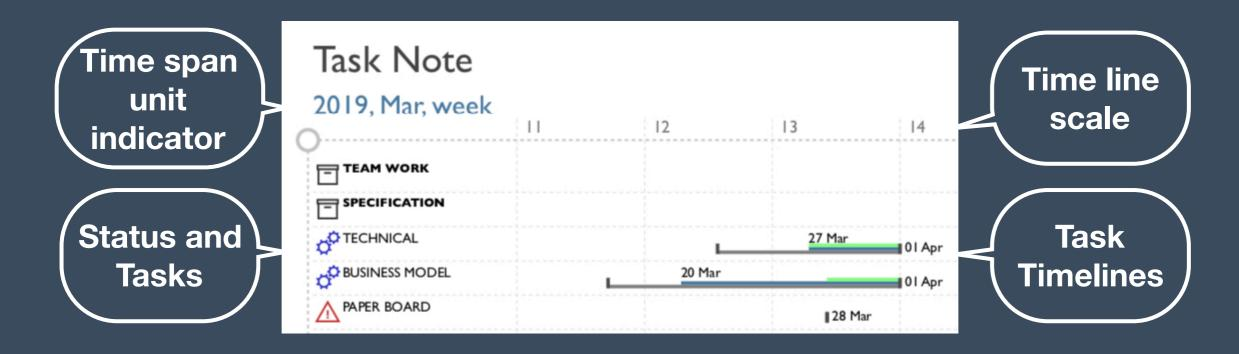
Each triplet identifies a resource, a load, and a duration Triplets can be chained, separated by a space character

Other fields are character strings. The identifier is followed by the dot '.'character. Do not use the character ';' in any field, it's used as field separator.

List report indicators



Timeline



In this example, the timeline starts in march 2019 and uses the 'week of year' numbers : 11 to 14.

Only tasks with due dates have timelines

The task lines are drawn from right to left, starting from the task's due date (end of line)

The green line shows the consumed time The blue line shows the estimated remaining amount of time The grey line shows the estimated duration for the task